## E-Series/Eagle® Door Handing Reference Chart

### Hinged Patio Doors - Inswing

(Formerly known as Inswing French Doors)

	Old	New
	As Viewed	As Viewed
	from Interior	from Exterior
Single Door	S	S
	L	AL
	R	AR
Double Door	Al	PALR
	IA	APLR
	II	SS
Post Door - Hinge off Jamb	RJ/S	SAR
	S/LJ	ASL
Post Door - Hinge off Astragal	LP/S	SAL
	S/RP	ASR

### Hinged Patio Doors - Outswing

(Formerly known as Outswing French Doors)

	Old	New	
	As Viewed	As Viewed	
	from Exterior	from Exterior	
Single Door	S	S	
	L	AR	
	R	AL	
Double Door	Al	APLR	
	IA	PALR	
	II	SS	

## Gliding Patio Doors and French Gliding Patio Doors

(Formerly known as Sliding Patio and Sliding French Doors)

	Old	New	
	As Viewed	As Viewed	
	from Exterior	from Exterior	
Stationary	S	S	
2-Panel Door	OX	SR	
	ХО	LS	
4-Panel Door	OXXO		

#### **Identification:**

(As viewed from exterior)



# **Stationary Panel**

Non-operating panel. Can be used as an individual unit or as a sidelight.



Left Hinged



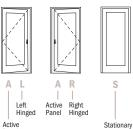


**Right Hinged** Hinges mounted

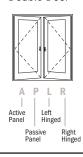


The operating panel The operating panel most often used. with astragal attached.

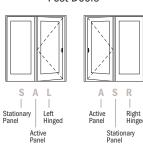
### Single Doors



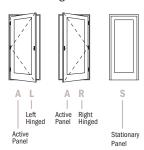
### Double Door



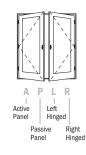
### Post Doors



### Single Doors



#### Double Door



### **Order Designation Description:**

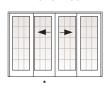
All hinged doors are viewed from the exterior. From left to right, choose stationary, active or passive first, then choose hinging.

# Stationary





### 4-Panel Door







EAGLE<sup>®</sup>

As viewed from the exterior, either the left or the right panel operates. The arrow designates the direction of panel operation. Stationary (S) doors can be used as an individual unit or as a sidelight.

\*On 4-panel door, the astragal is attached on third panel from the left.

